

Arabian Cement Company 9M14 Investors Presentation

January 2015

Contents

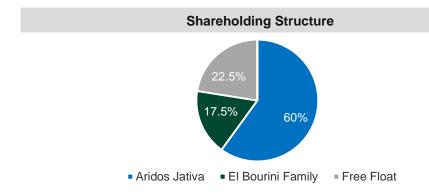


•	Introduction to ACC	3
•	Period Highlights	9
•	Egyptian Cement Market	11
•	Sales Overview	12
•	COGS Overview	14
•	CAPEX Overview	15
•	Debt Status	16
•	Financials	17

ARABIAN CEMENT العربية للأسملت

ACC in a Snapshot

- The company operations started in 2008 and is currently a leading cement producer. Majority owned by Cementos La Union ("CLU"), a Spanish cement player with operations in several countries such as Chile and Congo.
- ACC has two production lines with a total production capacity of 5.0 Mmpta, making it one of Egypt's largest cement plants, with a market share of 7.6% as of 9M 14.
- ACC's operations include the production of clinker, production and sale of high quality cement. Local sales represented almost 100% of total sales as of 9M 14.
- The Company outsources its manufacturing through several O&M contracts;
 Reliance Heavy Industries ("RHI") for the operation of the quarry and cement production, in addition to an operational management contract with NLSupervision ("NLS"); a subsidiary of FLSmidth, for clinker production
- ACC has adopted and implemented quality and safety management systems, complying with the requirements of the international standards ISO 9001:2008 and OHSAS 18001:2007
- Through its dedicated sales and marketing teams the Company has managed to position its product amongst the market's premium price brands.
- ACC pioneered shifting towards diversifying its sources of energy and will substitute almost 100% of its current energy requirements to use a mix of solid and alternative fuels by Q2 2015.
- As of 9M14, ACC distributed 43% of its production through own channels, "Wassal"; delivery service as well as its warehouse in Banha.

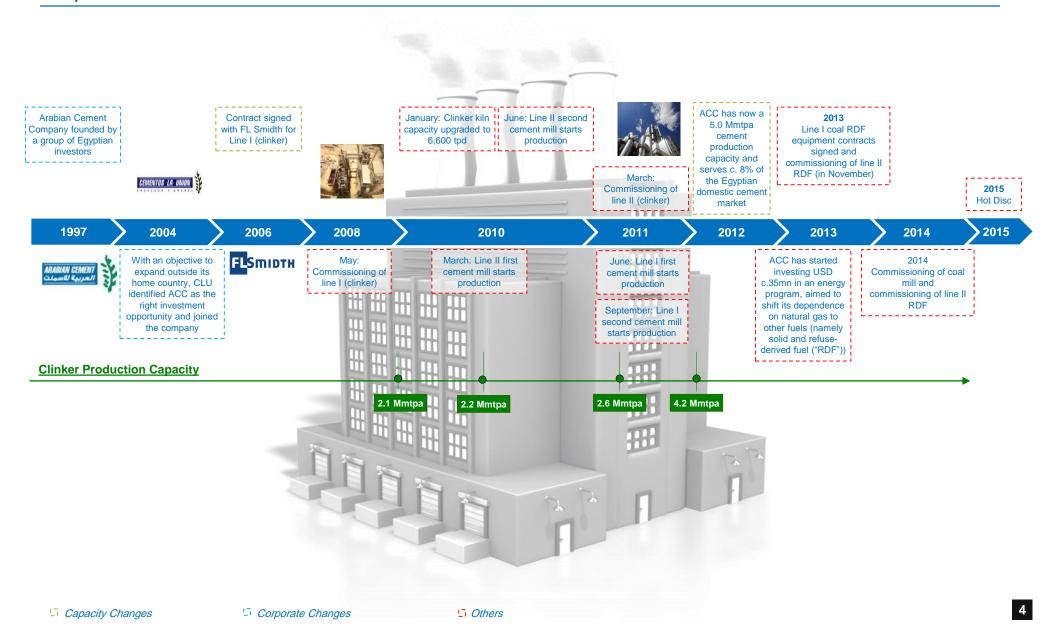


Investment Highlights



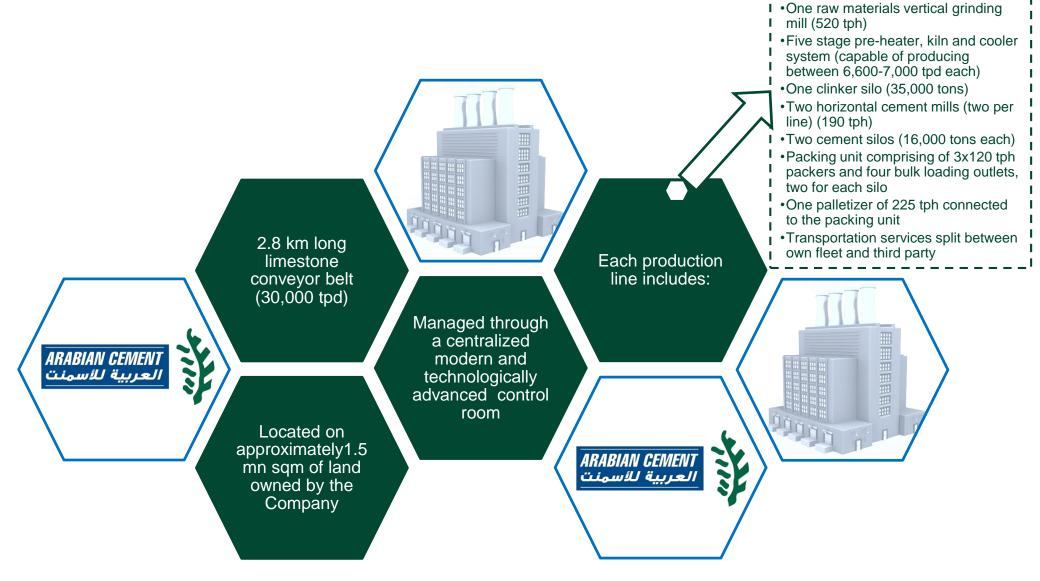
Corporate Evolution





Plant Information





Executive Management Team



Jose María Magriña

Chief Executive Officer



Mr. Magriña's 19 years of professional experience stretches across several industries. He served as a management consultant at PWC, Deloitte and Accenture covering the gas, oil and construction industries for 9 years where he advised on strategy and operations for companies in various developed and developing countries. Joined ACC in 2005.



Tarek Talaat
Chief Commercial
Officer



Allan Hestcech Chief Financial Officer



Sergio Alcantarilla Chief Operations Officer

Joined in 2009, Mr Talaat has 20 years of experience of which 14 years are in the cement sector, through his previous positions as business development director of Titan Egypt. He also served as regional manager for Cementia Trading and Commercial Director of the Lafarge/Titan joint venture in Egypt

Mr. Hestbech has 14 years of experience in the Egyptian cement industry. He joined ACC in 2014. Before joining ACC, Mr. Hestbech assumed the role of Financial Director of Sinai White Cement. He has experience in financial management of cement companies, including cost optimization, reduction of financial costs and working capital as well as the financial management of plant erection projects.

Mr. Alcantarilla has 11 years of experience in the cement industry where he participated in all the fields of the business' technical side such as projects of new cement plants, civil works, mechanical and electrical erection, commissioning, production, maint., quality, process and cost optimization and improvement plans. He Joined ACC in 2009.

Our Strategy



Medium Term Strategy Long Term Strategy Egypt or abroad 4. Vertical Expansion: Andalus Ready Mix **RDF Plants** 3. Continue to Pay a Healthy Dividend Stream While 2. Position ACC **Optimizing Capital** Among the Top Structure Brands in the Market and Command a Price Premium and the 1. Secure **Highest Profitability** Energy Supply

5. Expanding production in

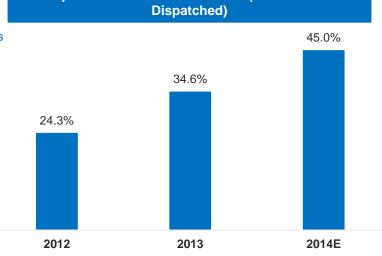




Distribution Network Overview

1 Express Wassal

- Express Wassal is a full transportation service for bulk and/or bagged products provided by the company's fleet of 25 trucks as well as by 3rd party business partners. Express Wassal was launched in 2011
- Express Wassal offers ACC a number of benefits such as:
 - Reducing ACC's dependency on external transport providers which is fragmented and can be unreliable
 - Controlling products flow to strategic markets
 - Ensuring price positioning in these markets
 - Penetrating high demand scattered markets
 - The Company's own fleet also provides it with insight with regards to the operational costs associated with transportation, allowing it to better gauge 3rd party transportation rates
- ACC will expand its Express Wassal's hotline availability with plans to extend working hours to 24 hours per day, 7 days a week.
- The additional availability is expected to further increase customer satisfaction as it allows them fast access to the Company's products at any time



Express Wassal & WH Volumes (% of Cement

Warehouses

Warehouses Overview

- ACC is planning a wide warehouse infrastructure in various locations in order to ease delivery to merchants in addition to minimizing lead time
- ACC opened a warehouse in Banha in 2013 with planned opening of another one in Damnhour in Q1 2015.

Benefits to ACC

- ✓ Proximity to customers
- ✓ Ensure regional market share
- ☑ Price premium to ex factory

Benefits to ACC's Customers

- ☑ Traders' will have shorter delivery time
- ✓ Traders' trucks will be more efficient by allowing them to make more delivery trips per day; i.e. more profitable
- ☑ Use of pallets allowing for faster loading time and less traffic

Warehouse Market Coverage Alexandria Damanhour Damanhour warehouse Beheria | Markets Banha warehouse Helwan Faiyum Markets Helwan Faiyum Wassal & Ex-Factory **Beni Suef** Markets Minya / ACC is the only cement producer in Egypt with its own warehouse facilities. The facilities act as both a distribution hub (allowing product to be dispatched on demand to merchants) and a sales point

Period Highlights


Main Highlights





In November 2014, the BOD approved a JV with Cementos Relampago, a sister company, to establish a grinding facility in Brazil with a capacity of 230k tpa at an investment cost of EUR 23 mn, 50% of which will be financed through debt. ACC's share is 60%, contributing EUR7mn.

In July 2014, gas prices increased from USD6/mmbtu to USD8/mmbtu, in a move from the government to reduce the energy subsidies and encourage cement producers to resort to other sources of energy.



During Q2 2014, there was an amendment to the tax law in Egypt that resulted in a temporary increase on the tax rate by 5%.

This rendered the effective tax rate to become 30% as opposed to 25%. This increase is applicable on the income realized as of 2014 for 3 years.

Production Highlights

- ACC produced 1.947 MM MT of clinker in 9M 2014 compared to 2.419 MM MT at the same period the previous year.
- The main reason for this 20% decrease is the absolute absence of gas supply during most of April and part of May and intermittent cuts during the months of June-September.
- The gas shortages have also affected our capacity to finalize commissioning of our coal mill as we require a certain amount of gas to be able to operate effectively.

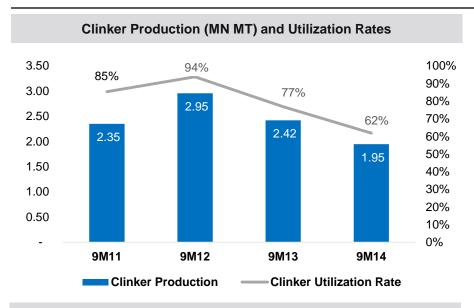
Coal Updates

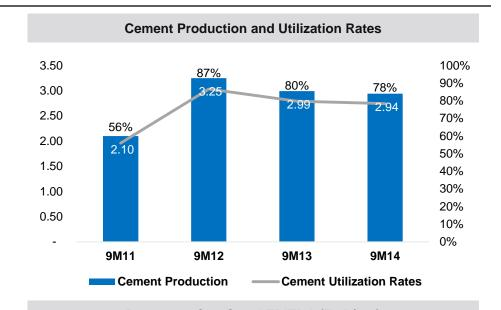
- During May, the government took the decision to allow the use of coal for cement producers.
- ACC resumed the commissioning of the coal mill.
 Since then we have been producing with coal and RDF in production line 2.
- However, ACC still requires gas to be able to run line 1 with the maximum coal capacity.

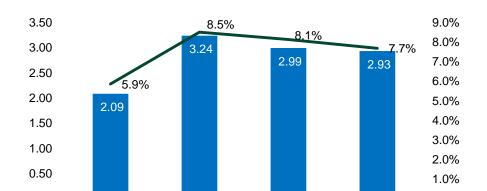
Period Highlights (continued)

Main KPIs









9M13

9M12

■ Cement Sales Volume

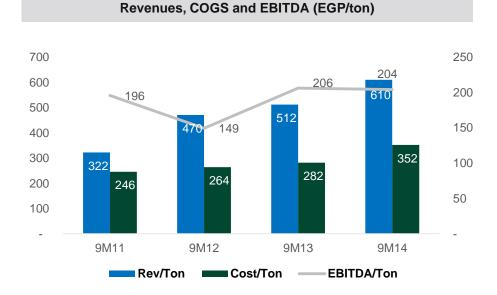
9M11

0.0%

9M14

-Market Share

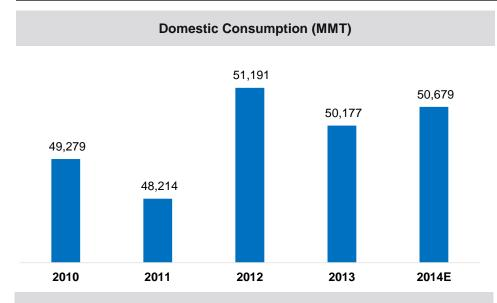
Sales and Market Share (MN MT)

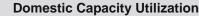


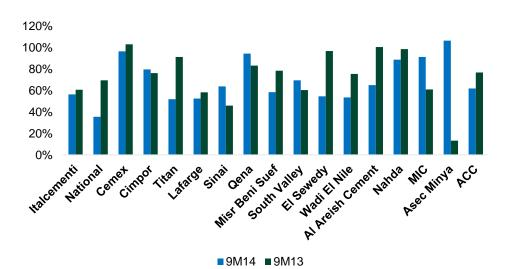
Egyptian Cement Market

Demand and Supply Synopsis





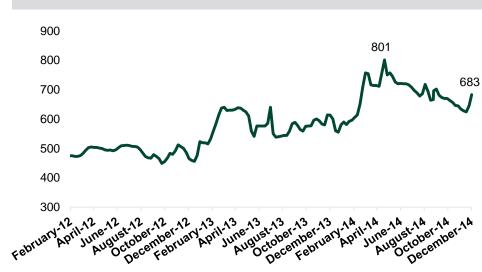




Egyptian Market Overview

- •The Egyptian cement market is primarily driven by local consumption, which has been relatively stable over the past few years despite ongoing political and economic unrest.
- •Egypt's residential housing demand is expected to continue to be driven by its fast growing population and high marriage rates, ensuring a consistent demand for housing.
- •Egypt suffers from low levels of spending on infrastructure and the quality of the infrastructure is relatively low and requires constant maintenance and repair.
- •The government is now focusing on stimulating the housing and infrastructure spending as they are one of the major pillars of the economic development.
- •Several infrastructure and housing projects have been announced such as the New Suez Canal, 1 million housing units of Arabtech, and others.

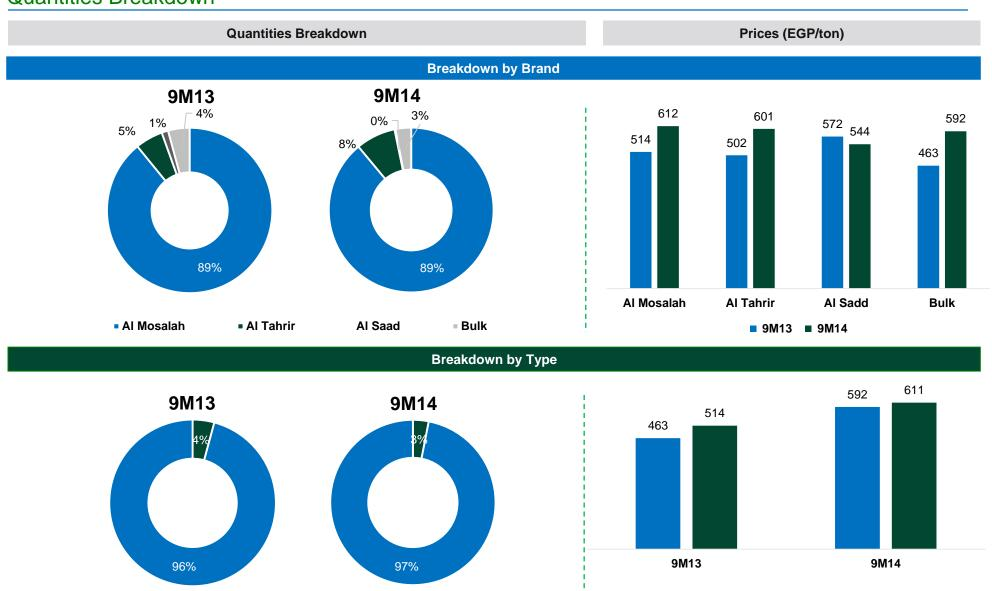
Average Retail Prices (EGP/ton)



Sales Overview



Quantities Breakdown



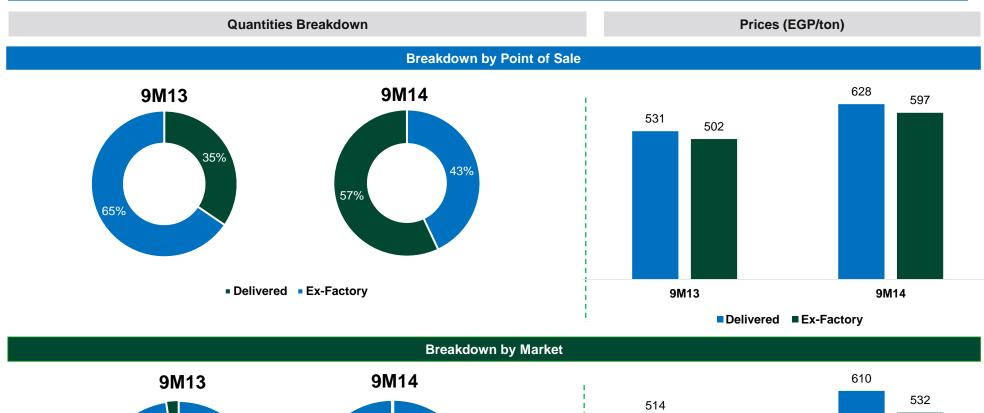
BulkBagged

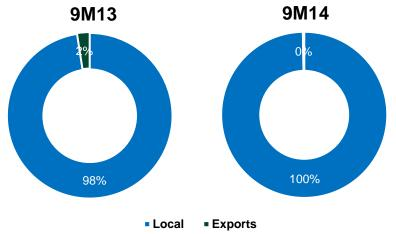
■ Bagged

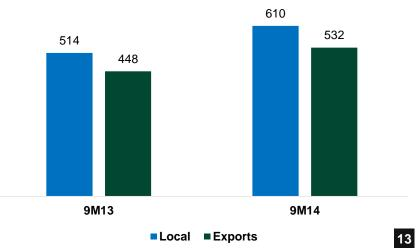
Sales Overview







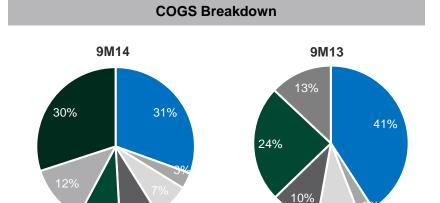




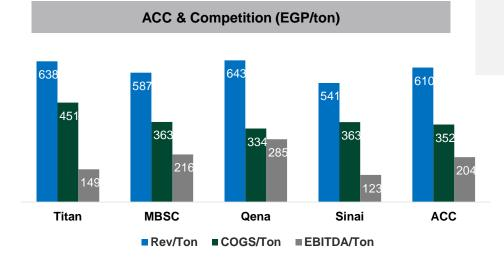
COGS Overview

COGS and ACC Cost Advantages





Energy • Others • Electricity • Bags • Raw Materials • O&M • Imported Clinker



ACC Cost Advantages

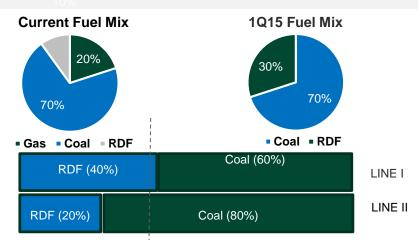
Moving ahead of other industry players, ACC has embarked on an alternative energy investment with aims to offer ACC the ability to substitute up to 100% of its energy needs by mid of Q2 2015.

RDF:

- The Company started using RDF in November 2013.
- Currently the company uses RDF to generate 10% of its energy requirements, to reach 30% by mid of Q2 2015 when the 2nd RDF line is fully operational.
- Other than ACC, Italcementi, Cemex and Lafarge are currently using RDF to generate part of their energy needs.

■ Coal:

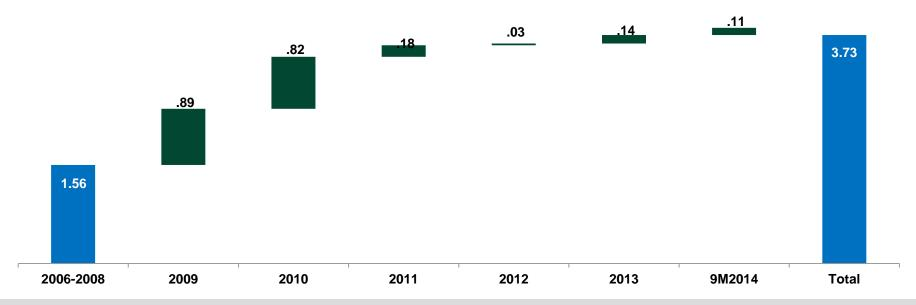
- The company now has the technical capability to substitute 70% of energy needs through coal and 10% through RDF.
- Coal is imported from Dekhiela port in Alexandria, Sokhna port has not been permitted to import coal yet. Imports are coming through Adabeya port as well.
- Currently Lafarge, Italcementi and Titan are substituting part of their energy requirements through coal. Others are in the process of contracting and installing the necessary equipment to start using coal.



CAPEX Overview





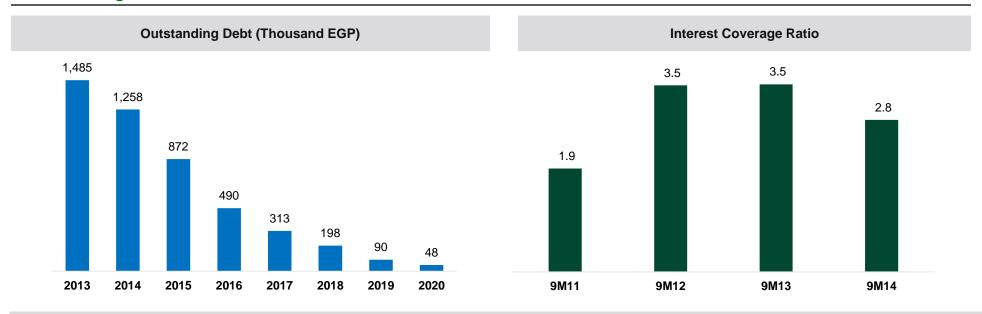


- The company has paid EGP 113 mn for CAPEX during 9M14 mainly for the coal and hot disc projects related to the transformation to using coal and Refuse Derived Fuel as the main sources of energy.
- The new coal dosing system which will enable the use of coal in line 1. After the completion of the project at end of Q1 2015, coal can be used in preheater and kiln of both lines, which will prevent disruptions in any of the lines in the event of gas supply cuts.
- The hot disc project will allow the use of refuse as fuel in kiln line 1. After completion at end of Q1 2015, the company will be able to gradually increase the use of **refuse** up to a maximum of 30% of the fuel used in the entire plant. In 2015 the company is expected to pay around 25m EGP for the remaining part of the hot disc project. In addition to 58m for general additions.
- Maintenance CAPEX is included in the O&M fees per ton that the company pays.

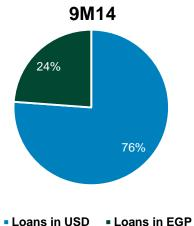
Debt

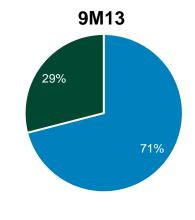
عربية للأسمئت

Outstanding Debt & Debt Structure



Loans Structure (EGP vs. USD)





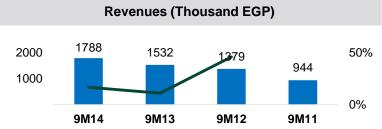
9M14 Financials Review

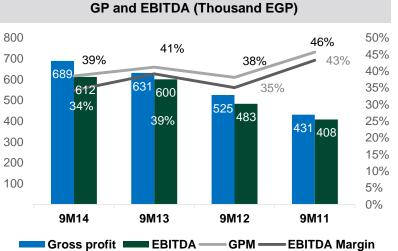
Income Statement

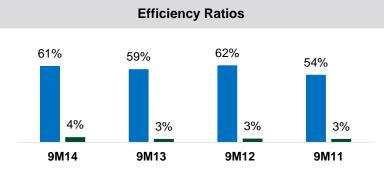
ARABIAN CEMENT العربية للأسهنت

- ACC average prices increased by 19% compared to the previous period, thus pushing cement revenues 17% up.
- Cost per ton increased by 22%, driven mainly by the use of imported clinker.
- G&A increased due to an increase in advertising expenses and the one-off IPO fees.
- The amendment of the tax law in Egypt that resulted in an increase of the tax rate by 5%. Accordingly, income tax expense increased by the additional 5% as wellas the deferred tax expense.

MN EGP	9M14	9M13	2013	2012	2011
Revenue	1,788	1,532	2,064	1,854	1,354
Cost of goods sold	-1,100	-901	-1,190	-1,001	-768
Gross profit	689	631	874	852	586
GPM	39%	41%	42%	46%	43%
SG&A Expenses	-77	-44	-74	-60	-34
Other income	1	13	14	6	3
EBITDA	612	600	814	798	555
EBITDA Margin	34%	39%	39%	43%	41%
Depreciation & Amortization	-125	-124	-188	-186	-124
EBIT	487	477	626	613	431
EBIT Margin	27%	31%	30%	33%	32%
Foreign exchange	-30	-63	-69	-40	-40
Loan interest expense	-27	-47	-62	-75	-37
Operating license interest expense	-9	-9	-45	-45	-45
Electricity agreement interest expense	-34	-34	-12	-12	-12
Long-term notes payables	-1				
Interest income	1	1	1	3	1
Finance cost, net	-71	-89	-187	-169	-133
Net profit before tax	386	325	439	443	298
PBT Margin	22%	21%	21%	24%	22%
Deferred tax	-85	-15	-20	-44	-148
Income tax expense	-100				
Net profit	200	309	419	399	151
NPM	11%	20%	20%	22%	11%







■ SG&A/Sales

COGS/Sales

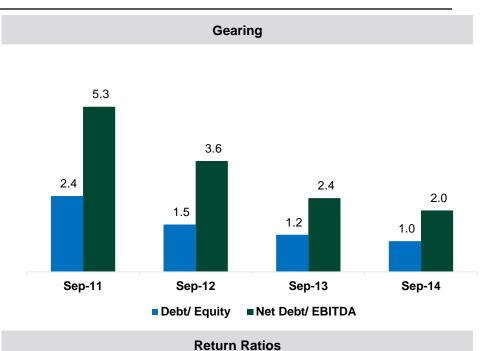
2011 figures are not directly comparable to 2012-2013 figures since the two production lines were only fully operational in 2012 and 2013; prior to that ACC sold clinker only in 2009 and sold part of its production in 2010 and 2011 as clinker

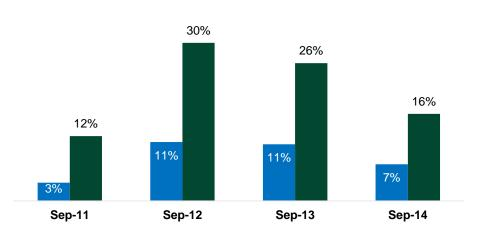
9M14 Financials Review

ARABIAN CEMENT العربية للاسمئت

Balance Sheet

MN EGP	9MH14	2013	2012	2011
<u>Assets</u>				
Non-current Assets				
Property plant and equipment, net	2,696	2,647	2,324	2,928
Projects under construction	67	138	9	12
Intangible assets	137	154	649	199
Investment in subsidiaries	9	9	9	
Payments under long-term investment				
Total Non-current Assets	2,909	2,949	2,991	3,140
Current Assets				
Inventory	187	96	67	63
Debtors and other debit balances	112	35	334	254
Due from related parties	17	17	11	6
Cash and bank balances	169	158	161	101
Total Current Assets	485	307	574	423
<u>Current Liabilities</u>				
Provisions	8	7	1	1
Current tax liabilities	100	1		
Trade payables and other credit balances	354	314	241	208
Due to related parties	5	2	1	1
Borrowings - short term portions	289	338	347	320
Short-term liabilities	69	69	127	
Total Current Liabilities	826	731	716	530
Net (Deficit) Surplus in Working Capital	-340	-425	-143	-106
Total Invested Funds	2,569	2,524	2,848	3,034
Represented in:				
Equity				
Paid up capital	757	757	757	757
Legal reserve	130	119	37	37
Retained earnings	336	213		136
Net profit for the period			399	
Total Equity	1,224	1,089	1,194	930
Non-current Liabilities				
Borrowings - long term portions	412	521	788	1,083
Deferred income tax liability	422	337	317	273
Long-term liabilities	511	577	550	748
Total Non-current Liabilities	1,345	1,434	1,655	2,104
Total Equity and Non-current Liabilities	2,569	2,524	2,848	3,034





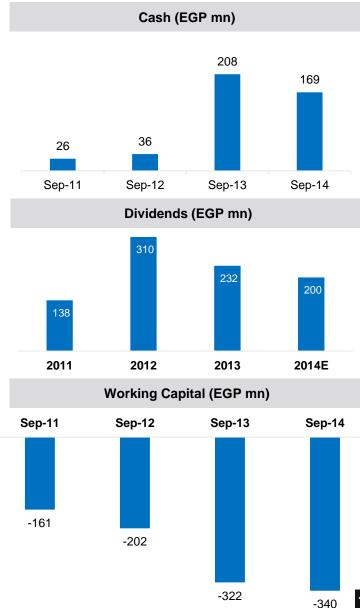
■ROA ■ROE

9M14 Financials Review

ARABIAN CEMENT العربية للأسمنت

Cash Flow Statement

MN EGP	9M14	9M13	2013	2012	2011
Cash flows from operating activities					
Net profit before tax	386	325	439	443	298
Interest income	-1	-1	-1	-3	-1
Interest expense	71	90	120	132	94
Depreciation expense	125	124	165	163	107
Amortization of intangible assets	17	17	23	23	16
Gain from sale of property plant and equipment				1	
Provision	1		6		
Changes in working capital	600	554	751	760	515
Debtors and other debit balances	-65	188	3	-19	62
Inventory, net	-90	-7	-29	-4	-10
Trade payables and other credit balances	60	24	21	50	27
Due from related parties		-4	-7	-5	
Tax paid	-1				
Due to related parties	3	-2	1	-1	-21
Net cash from operating activities	508	752	740	781	572
Cash flows from investing activities					
Interest income	1	1	1	3	1
Purchase of property, plant and equipment	-10	-6	-9	-8	-38
Additions in projects under construction	-93	-43	-80	-21	-166
Payments under long-term investments				-9	
Net cash flows used in investing activities	-103	-48	-88	-35	-203
Cash flows from financing activities					
Payments of license liability	-66	-72	-68	-87	
Payments of borrowings	-157	-186	-276	-268	-176
Interest paid	-71	-90	-120	-132	-90
Dividends paid	-99	-310	-192	-198	-102
Net cash flows from financing activities	-394	-657	-656	-685	-369
Net increase (decrease) in cash and cash equivalents	11	47	-3	60	1
Cash and cash equivalents at beginning of the year	158	161	161	101	100
Cash and cash equivalents at end of the period	169	208	158	161	101







For more Information Please Contact:

Investor Relations: IR@arabiancementcompany.com

www.arabiancementcompany.com